

X MK DESIGNS

EST. 2018



Company Introduction

Hello, we are Melissa and Katelyn and we are the founders of MK Designs. We chose to make this company because we wanted to make kids feel comfortable while they learn at school. With our new room that we designed, the kids will be sure to have a great learning experience.

CEO's and founders of MK Designs: Katelyn K. and Melissa O.

Mission Statement

At MK Designs we are insured to provide students with the most comfortable and suitable learning experience. We will accomplish this by creating a classroom with comfortable chairs and desks to make you feel like you are at home and can do your work without having to worry about being uncomfortable.

Design Aesthetic

Design Inspiration










Design Reasoning

 Providing a learning space that is comfortable and easy going is way to get students to learn and work while being comfortable.

When students are comfortable, it is easier for them to learn and stay focused

on their work.



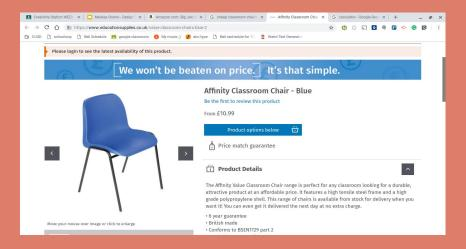


Furniture

Chairs

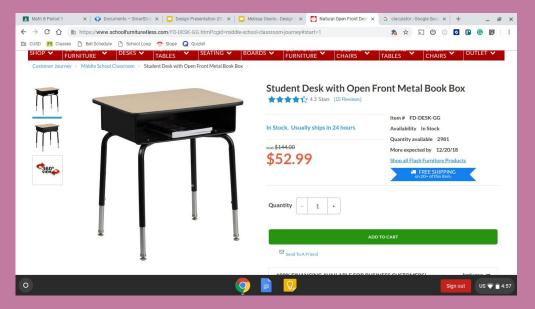
The bean bag chairs on amazon are \$29.97 each and the classroom chairs are 13.75 each. There will be 5 bean bag chairs and 30 classroom chairs.





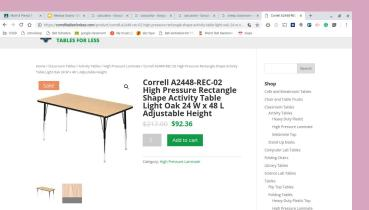
Desks

We will have 25 <u>individual desks</u> that are \$52.99 each and have pockets under to hold your supplies. The other 25 chairs will go with these desks. There is also one rectangle desk in the middle that will hold 5 students.



Tables

We are going to have 1 <u>rectangle table</u> in the middle of our room so that the teacher can conference with the students. It costs \$92.36 and we will only get 1



Learning Spaces

Our room will consist of bean bag chairs, long desks, and classroom chairs. The bean bag chairs will be spread out across the room and the the desks will be on the outside and center of the room along with the classroom chairs.





Other Features

- 1. Front Whiteboard \$55.89
- 2. Ceiling projector \$102.30
- 3. 6 Inspiring Posters \$19.23
- 4. Curtains <u>\$6.29</u>









Blueprint

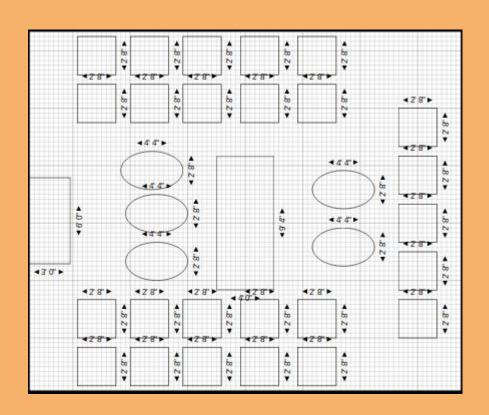
Blueprint Explained

Scaling: our scale is going by cm for the blueprint

Objects: there is 30 chairs, 25 individual desks,1 rectangle table in the center, and 5 bean bag chairs.

Dimensions: our chairs are 10 inches. The measurements for our desks are 22x24x18. Our bean bag chairs are 98 inches. Our table is 9'4.

Blueprint



Cost Calculations and Estimates

Chairs

1 chair= the cost of 1 bean bag chair and 1 classroom chair combined

1 chair	\$43.72
2 chairs	\$87.44
3 chairs	\$131.16
4 chairs	\$174.88
5 chairs	\$218.6

Desks

1 desk	\$52.99
2 desks	\$105.98
3 desks	\$158.97
4 desks	\$211.96
5 desks	\$264.95

Tables

1 table	\$92.36
2 tables	\$184.72
3 tables	\$277.08
4 tables	\$369.44
5 tables	\$461.8

Total Costs

Cost for Classroom: About \$2,000 in total

Cost for School: A school with 10 classrooms will cost \$20,000

Conclusion

Why go with MK Designs?

- 1. We at MK designs are committed to provide students of all ages with the best and easiest going learning experience!
- 2. Our learning environment will be comfortable and easy going so that students can feel freely and do their work.
- 3. In our classroom, we will make everything organized so that the students can get their work done and the teachers have enough space around the room to help the students.